Riverside

info@riverside-furniture.com

 $\langle \rangle$

6 pcs.

Sophie Dining Room Assembly Instructions

Warning:

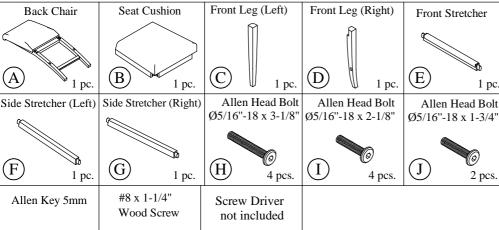
Back Chair

(F)

(M)

- Be sure to check all packing material carefully for small parts, which may have come loose inside the carton during shipment.
- To prevent possible scratches and damage, this furniture must be assembled on a soft surface such as a blanket or carpet.

Components and Hardware List



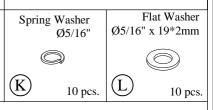
Made in Viet Nam



#50359 UPH Counter Stool 2 in

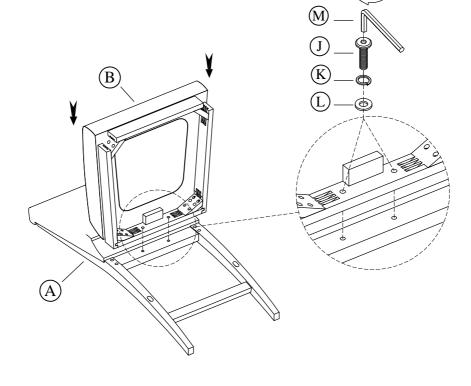
1 pc.

2 pcs.





1 pc.



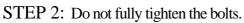
Riverside

email:

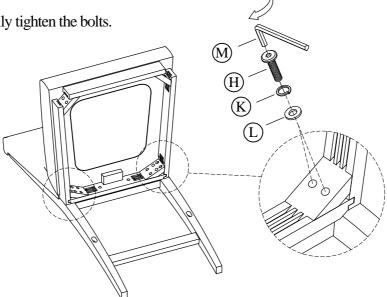
Sophie
Dining Room
Assembly Instructions

Made in Viet Nam

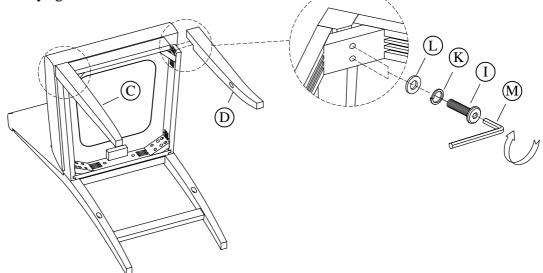
50359 Uph Counter Stool 2in



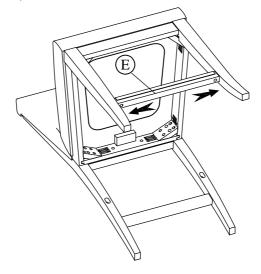
<u>info@riverside-furniture.com</u>



STEP 3: Do not fully tighten the bolts.



STEP 4: Attach Front Stretcher, no need to attach Screws.





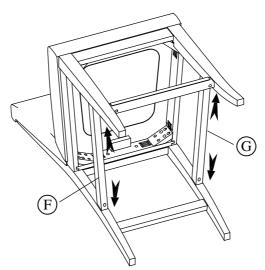
Complete

Sophie Dining Room Assembly Instructions

Made in Viet Nam

50359 Uph Counter Stool 2in

STEP 5: Attach Side Stretcher, no need to attach Screws.



STEP 6: Using the Allen key and a Phillips head screw driver, tighten all screws, then tighten all bolts.

